


PERIMETER **PROTECTION SERIES MDF**

> That's what was needed! **How** fasten the shaped mesh panel without through screws or threaded inserts? How to achieve the easiest assembly of guards by one operator by avoiding the use of linear, angular or three-way uprights? A brilliant intuition of Satech's technical department has solved the problem.







40% TIME SAVED compared to traditional system

CE

MDF


> The MDF protective system has 2 different panel-posts connections:

Unlosable screws: which includes bracket, screws, nuts & assembly spring, all extremely robust.

Unlosable clip: with a little pressure you can have a rapid & stable fixture of the panel without having to work behind the posts.

It also comes with 3 assembly tools so that the construction of the perimeter is made even easier & faster.





PANELS

Panels: Shaped Mesh

Mesh: 30 x 60 x 3 mm

Painting: Epoxy polyester powder

MODULARITY

420

600

930

1320

1440

2040

COLOURS:		

Standard Modules

210 + 210

300 + 300

720 + 210

1020 + 300

720 + 720

1020 + 1020

RAL 9005 RAL 1021 RAL 7035 SPECIAL COLOURS

POSTS

Uprights: 40 x 40 x 2

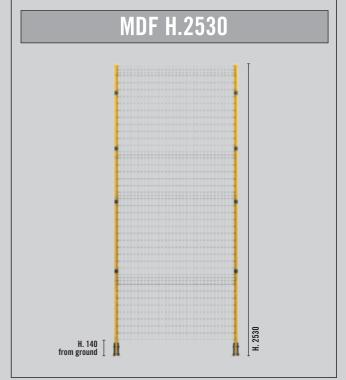
Height	Code
2060 adjustable	PAMDF206
2530 adjustable	PAMDF253

Baseplate: Forged with 3/4 anchor points

Painting: Epoxy polyester powder

PANELS H.1876		PANELS H.2			
Base	Height	Code	Base	Height	Code
210	1876	T021187	210	2359	T021235
300	1876	T030187	300	2359	T030235
720	1876	T072187	720	2359	T072235
810	1876	T081187	810	2359	T081235
1020	1876	T102187	1020	2359	T102235
1200	1876	T120187	1200	2359	T120235
1500	1876	T150187	1500	2359	T150235
1980	1876	T198187			





POSTS

COLOURS:

RAL 9005 RAL 1021 RAL 7035 SPECIAL COLOURS

