
MESH




22x100 mesh panel It can be produced with frame 20x20 or 30x30

Compatible with systems Basic, Strong and Green Fast



SHEET PANEL



Sheet panel

Sheet panel with thickness 1.2 mm. It can be produced with frame 20x20 or 30x30.

Self standing shaped sheet panel

Shaped sheet panel with thickness 1.2 mm.

Compatible with systems Basic, Strong and Green Fast



TRANSPARENT SHEET



Panel in an extremely tough transparent material with 4mm thickness. It can be produced with frame 20x20 or 30x30.

Compatible with systems Basic, Strong and Green Fast





SHEET METAL + TRANSPARENT SHEET



Panel in extremely tough transparent material with thickness 4 mm. and 1.2 mm thick sheet. It can be produced with frame 20x20 or 30x30 e 30x30.

Compatible with systems Basic, Strong and Green Fast

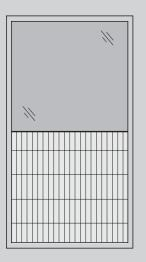


SHEET METAL + MESH

22x100 mesh panel and 1.2 mm. thick sheete. It can be produced with frame 20x20 or 30x30.

Compatible with systems Basic, Strong and Green Fast

MESH + TRANSPARENT SHEET




22x100 mesh panel and extremely tough transparent material with thickness 4 mm. It can be produced with frame 20x20 or 30x30

Compatible with systems Basic, Strong and Green Fast






SHEET METAL + PORTLIGHT



Sheet panel with 1.2 mm thickness with portlight gasket. It can be produced with frame 20x20 or 30x30.

Compatible with systems Basic, Strong and Green Fast

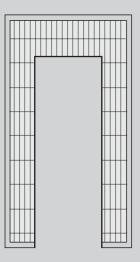


GASKET

On request, a special **rubber gasket** is supplied as **useful finishing**, after having obtained an opening in the panel by cutting the mesh wires **on the assembly site**.

Compatible with all SATECH systems

SHAPED



Thanks to its **department for special products**, SATECH produces **shaped panels** according to the customers' specific requirements with extremely short delivery times

Compatible with all SATECH systems





SATECH